## WINNEMUCCA ELEMENTARY SCHOOL

2023-2024 SCHOOL PERFORMANCE PLAN



### **Student Success Goal**

By Spring 2024, we will increase overall Math scores as outlined: • 3rd grade 4% growth in Math on Smarter Balanced (SBAC) 46% to 50% level 3/4 • 4th grade 5% growth in Math of SBAC 46% to 51% level 3/4 • 5th grade 6% growth in Math of SBAC 44% to 50% level 3/4.

To support students to achieve this goal, we will:

- 1. Determine essential vocabulary for testing (math).
- 2. Focus on Claim 1 questions.
- 3. Practice Performance tasks.
- 4. Identify specific math problems encountered on the test and review in class (1 a week per grade level).
- 5. Schoolwide focus on explaining thinking in math.
- 6. Have teachers identify ways they will embed this work in their week.

# Student, Staff, and Family Partnerships Goal

As measured by the School Climate Survey and a school-created survey measure, we will increase positive response rates in the areas of engagement and connectedness.

To support students and families to achieve this goal, we will:

- 1. Implementation of community circles in every classroom, at least once a week, and increasing student engagement.
- 2. Belonging Posters in all classrooms and throughout the school.
- 3. Posters for each classroom (Zones).
- 4. The counselor provides Social Emotional Learning (SEL) lessons bi-weekly.
- 5. Weekly school-wide video to reinforce SEL. (created by the counselor).
- 6. Teachers and staff use the common language of zones.

### **Resources for Parents and Families**

# Quick Tips for Parents and Families

**Get involved!** Contact Rachel Kelley for information about volunteering with our school.

**Stay connected!** Let the front office know if your phone number, email, or home address has changed.

Know your child's teachers! We are here to support your child's learning journey.

### **Resource Links**

#### **Infinite Campus Parent Portal**

See your child's grades, assignments, attendance information and important updates.

www.washoeschools.net/ICparent

#### **Family Resource Centers**

Basic needs assistance, resource referrals, and help with accessing services like SNAP.

www.washoeschools.net/FRC

#### **Care Solace**

Free and confidential help to access mental health care providers in your community.

www.washoeschools.net/Care

# Winnemucca Elementary





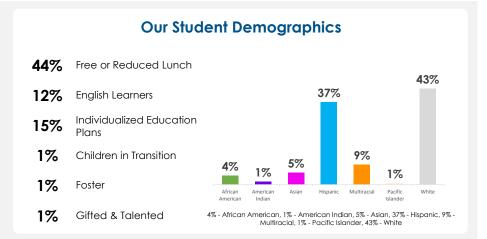
#### **OUR WCSD PROMISE**

We will know every student by NAME, STRENGTH AND NEED so they graduate prepared for the future they choose and we will deliver on this promise in partnership with our FAMILIES and COMMUNITY.



**Total Enrollment** 

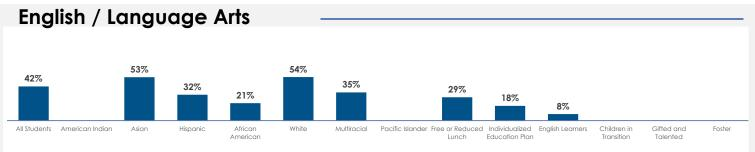
487



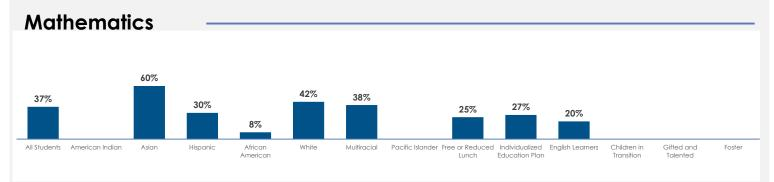


# Smarter Balanced Assessment Percent Achieving 'At or Above' Standard





English / Language Arts: Percentage achieving "At or Above" standard (2022-2023): 42% - All Students, \* - American Indian, 53% - Asian, 32% - Hispanic, 21% - African American, 54% - White, 35% - Multiracial, \* - Pacific Islander, 29% - Free or Reduced Lunch, 18% - Individualized Education Plan, 8% - English Learners, \* - Children in Transition, \* - Gifted and Talented, \* - Foster



Mathematics: Percentage achieving "At or Above" standard (2022-2023): 37% - All Students, \* - American Indian, 60% - Asian, 30% - Hispanic, 8% - African American, 42% - White, 38% - Multiracial, \* - Pacific Islander, 25% - Free or Reduced Lunch, 27% - Individualized Education Plan, 20% - English Learners, \* - Children in Transition, \* - Gifted and Talented, \* - Foster



23%

Percentage of students achieving 'At or Above' Standard



15%

Percentage of students missing 10% or more of school days

Scan to see more data!



<sup>\*</sup> Data are intentionally left blank when the student population that makes up the data point are less than 10 (N < 10).